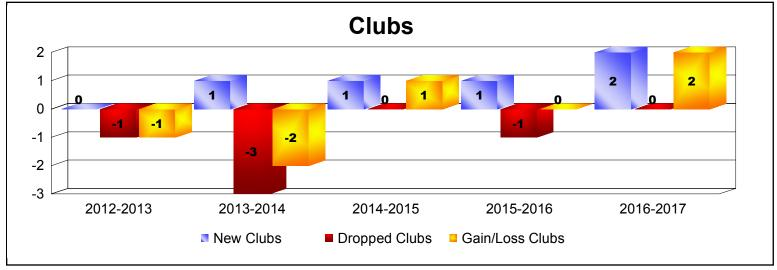
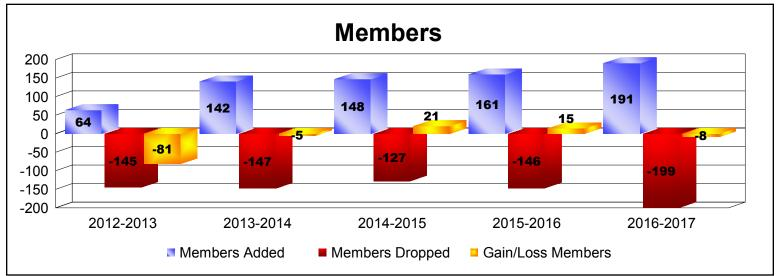
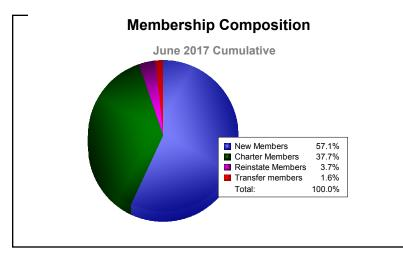
District 12 N

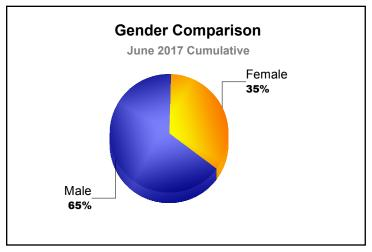
As of June 2017 Cumulative

Year	New Clubs	Dropped Clubs	Gain/ Loss Clubs	New Members	Charter Members	Reinstate Members	Transfer Members	Total Member Added	Total Members Dropped	Gain/ Loss Members
2012-2013	0	-1	-1	56	0	4	4	64	-145	-81
2013-2014	1	-3	-2	103	26	3	10	142	-147	-5
2014-2015	1	0	1	110	32	1	5	148	-127	21
2015-2016	1	-1	0	118	34	1	8	161	-146	15
2016-2017	2	0	2	109	72	7	3	191	-199	-8
Average	1	-1	0	99	33	3	6	141	-153	-12









MBR0065 Page 1 of 1 7/21/2017 12:52:35PM